





21 May 2015







Agenda

- Overview of the business
- Our markets
- Growth opportunities
- Progress to date
- Priorities going forward



Business Overview - Performance 2014

Business		2014 (\$M)	2013 (\$M)	Change (%)	2010-2014 CAGR (%)	% of 2014 Revenues
Capital markets	Capital raisingTrading and clearing	14.4	14.7	(3.6%)	15.8%	21.9%
	Listing feesParticipant servicesSecurities data	22.8	20.2	12.6%	4.6%	35.0%
Soft commodities	Dairy futuresGrain (Clear)	1.5	1.5	(3.2%)	15.9%	2.3%
Agricultural information	PublicationsAgri data (NZ and Aus)	12.2	12.0	2.1%	2.4%	18.7%
Funds Management	Smartshares	2.7	2.5	10.5%	4.5%	4.2%
Market Operations	EnergyFonterra	11.6	11.9	(2.0%)	7.2%	17.9%





Overview





We are a markets business

- At our core, NZX is a markets business. We build and operate markets that are a critical part of the economies in which we operate
- Markets are more than exchanges they are networks that include the underlying infrastructure, the products that trade, the intermediaries and investors that trade them, and the data and information that drives trading activity
- Our current focus is on building and operating capital, agricultural commodity and energy markets in New Zealand and Australia



Our markets are different We must be different

- Our chosen markets are different
 - They all have high growth potential
 - They are and will remain relatively small by global standards
 - They are underdeveloped
- We have tremendous opportunities to grow the business **but** ...
 - We need to do things differently from other exchanges
 - We need to operate and invest in parts of the market that are underdeveloped, including industry utilities
 - We need to invest in long-term growth where the opportunities are most attractive



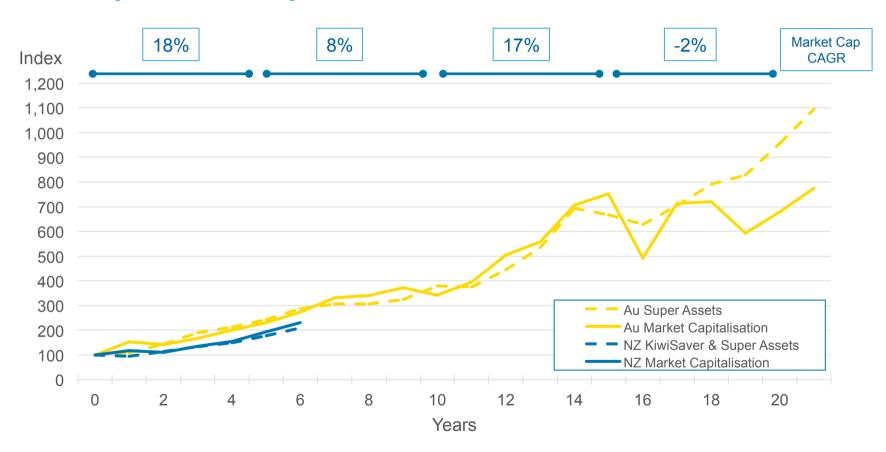


Growth Opportunities



Capital Markets

The Twenty Year Journey



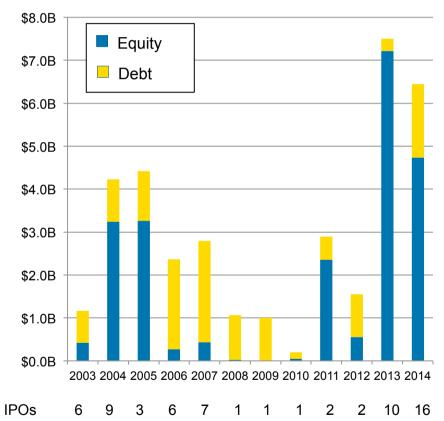
Source: NZX Data, WFE, AVA, RBA



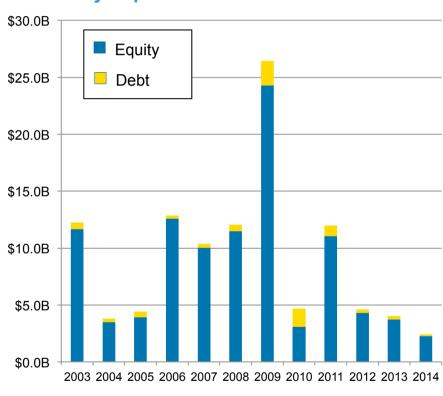
Capital markets

The beginning of a different market environment





Secondary Capital Raised



2014 revenue \$2.8m

2014 revenue \$2.2m

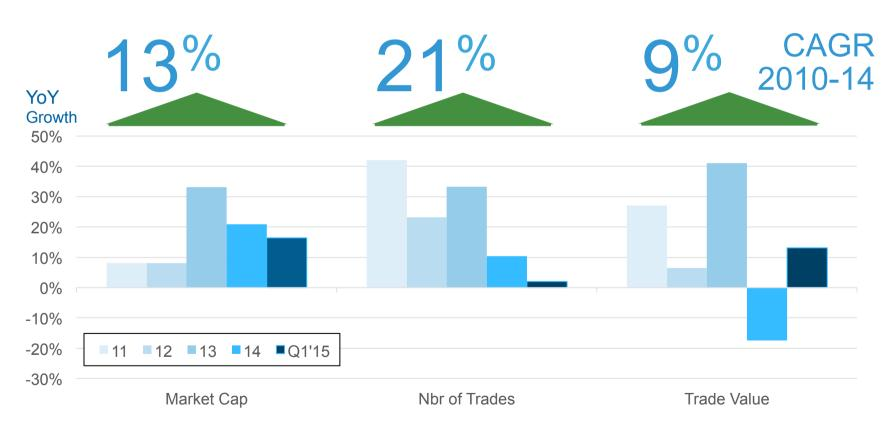
Source: NZX Data

10



Capital Markets

Capitalisation drives trading and clearing revenues



Source: NZX Data



Capturing the opportunities

Capital markets

- IPO pipeline
- Futures, options
- ETFs

- **Products**
- NXT

- KiwiSaver registry
 Infrastructure
- Funds infrastructure
- NZClear

NZX.com

Retail

Advice

- Relationships
- Regulation

- **Franchise**
- Advocacy



Funds management SuperLife acquisition

• The SuperLife acquisition provides the platform to accelerate the growth of Smartshares ETFs in the rapidly growing NZ funds management sector

Globally, exchange traded funds (and passive managed funds more generally)
 have grown faster than other segments of the fund management market

 The development of our ETF business is consistent with NZX's strategy of investing in the growth of the breadth and depth of the capital markets





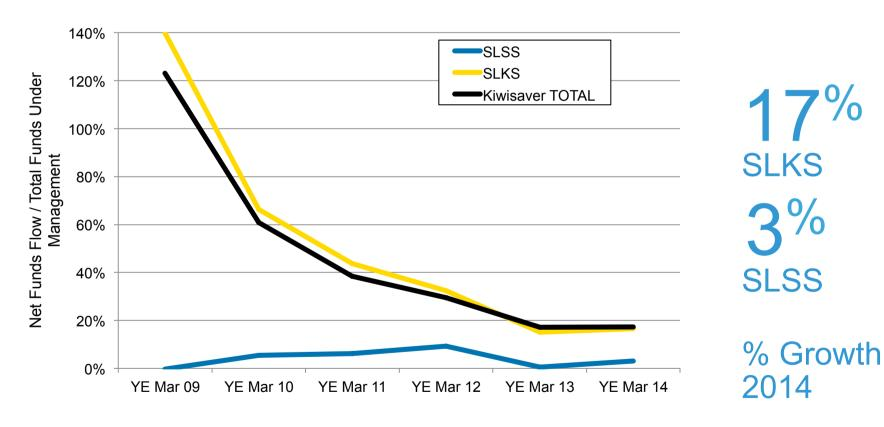
Funds Management ASX ETF Growth



Source: ASX, ABD, RBA



Funds Management Net Funds Flow Relative to Funds Under Management



Note: Total FuM each year calculated as average of opening and closing FuM balance Source: FundSource, SuperLife





Funds Management

Capturing the opportunities

• 10 Funds

ETFs

Target 20+

- Low-cost
- 30+ investment options

KiwiSaver

- Merge
- Reinvigorate

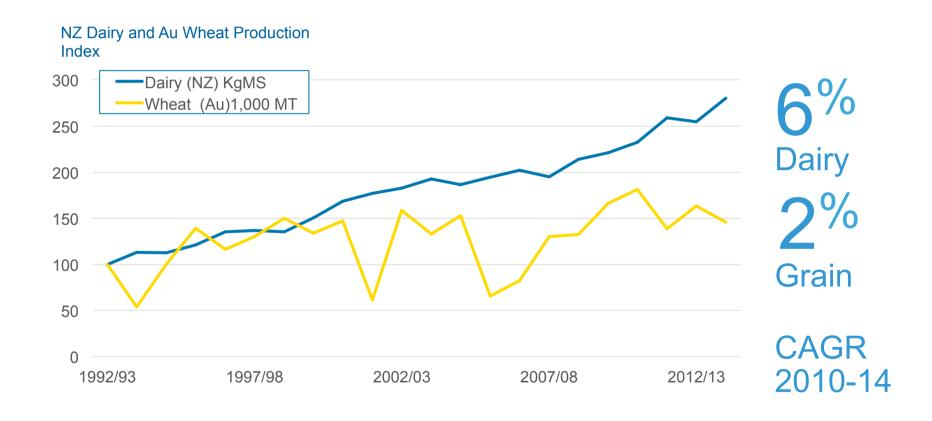
- \$856m current FuM
- 140+ employers

Group Superannuation

Two schemes won YTD



Agricultural informational and commodities Agricultural production growth

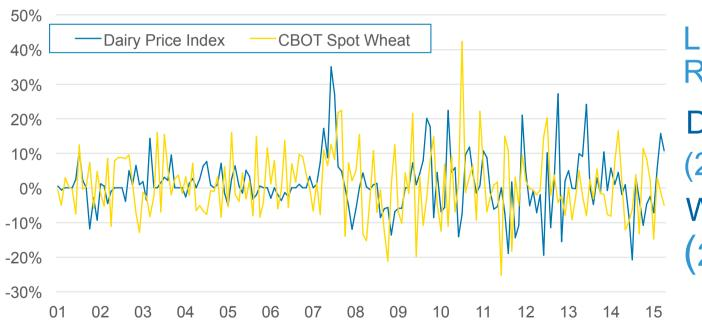


Source: NZX Data



Agricultural informational and commodities Price volatility

NZ Dairy and CBOT Wheat Price Volatility (% monthly change)



Last 5 Years Range

Dairy

(21)% - 27%

Wheat

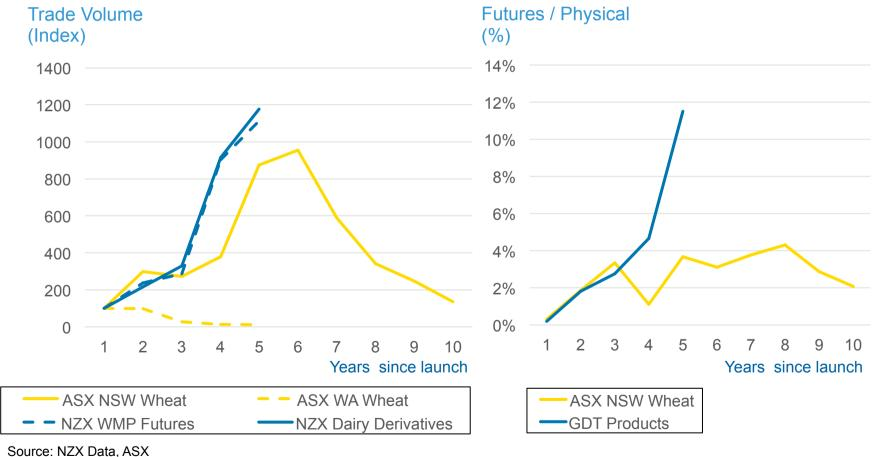
(23)% - 20%

Source: NZX Data



Agricultural informational and commodities

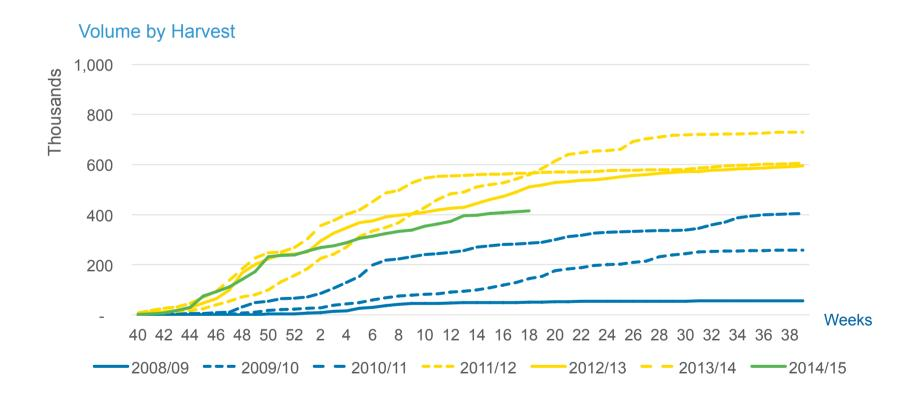
Comparison of ASX Wheat and NZX Dairy contracts



19



Agricultural informational and commodities Clear trade volumes

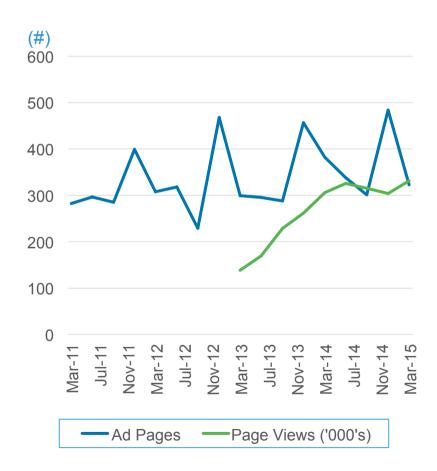


Source: NZX Data



Agricultural informational and commodities **Content**





21



Agricultural informational and commodities

Capturing the opportunities

- CFTC
- Butter contract

Dairy

- Milk exposure
- Clearers

- Entry in WA, SA
- Forwards

Grain

Operating model

- Dairy tools
- iFarm

Data

Shift to corporate

- Academy
- AgriHQ Busienss

Information

- Print to online
- Monetisation



Investment made

People

- Highly capable and stable senior management team
- Reduced attrition, market competitive compensation
- Growth in numbers in Markets, Market Supervision and Surveillance

Infrastructure

- Systems (trading and clearing)
- Presence: Auckland office
- Compliance



Focus areas for 2015

Business

- Agri data and Clear
- Electricity Authority tender
- NZClear

Market

- Advisor regulation
- Industry economics
- Competitive landscape





Inform. Exchange. Grow

"NZX builds and operates capital, risk and commodity markets and the infrastructure required to support them. We provide high quality information, data and tools to support business decision making. We aim to make a meaningful difference to wealth creation for our shareholders and the individuals, businesses and economies in which we operate."



