

Al-Isra for Education & Investment - AIFE

Company Brief

• The company owns and operates Al Isra University. The company was founded on August 12, 1989

Key Stock Statistics (As of November 11th 2018)			
Share Price	JD 3.98		
52 Week Range	JD 3.77 - 4.48		
Market Cap. (million JD)	59.70		
YTD change	-10.8%		
Total Trading Value YTD (JD)	165,208		
Total Shares Traded YTD (shares)	41,197		
Free Float	13.021%		
EPS (9M, 2018)	0.36		
Trailing PE	11.50		
PBV	1.57		
Dividend Yield	4.65%		

Source: ASE, SDC and FactSet, compiled by Al Mawared

Balance Sheet Main Items (JD)			
	2016	2017	9M, 2018
Cash	2,316	232	973
Short-Term Receivables	12,639	13,215	12,845
Total Assets	45,623	44,419	44,556
Total liabilities	9,827	8,720	6,421
Paid up Capital	15,000	15,000	15,000
Total Shareholders' Equity	35,795	35,700	38,135

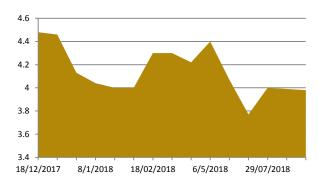
Source: FactSet and AIFE financial statements All figures in thousand JD

Income Statement Main Items (JD)				
	2016	2017	9M, 2017	9M, 2018
Revenues	18,286	17,194	13,568	14,099
G&A Expenses	1,458	1,418	1,249	1,099
Net Income	4,046	3,654	3,897	5,435

 ${\it Source: FactSet\ and\ AIFE\ financial\ statements}$

All figures in thousand ${\it JD}$

AIFE Share Performance in 52 Weeks



Source: ASE

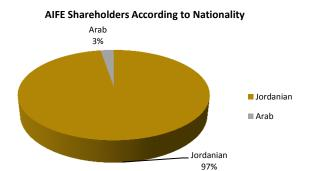
Main Ratios			
	2016	2017	9M, 2018
Net profit margin (%)	31	31	39
Return on assets (%)	9	8	16
Debt/Total Assets (%)	0.50	0.41	-
Debt/Total Equity (%)	0.63	0.51	-
Current ratio	1.88	1.93	2.67

Source: FactSet and AIFE financial statements

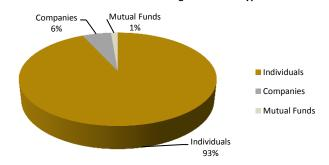
Board Members				
	Name	Ownership	No. of Seat	
1	Raed Dawoud	2,442,730	1	
2	Abdel Halim Suliman	2,343,403	1	
3	Maher AlGhalayeni	1,602,217	1	
4	Jordan Kuwait Bank	425,000	1	
5	Said Al Turk	378,205	1	
6	Hamed Qnaibi	200,055	1	
7	Ali AlGhalayeni	196,460	1	
8	Ahmad Annab	155,105	1	
9	Adnan Al Talhouni	130,093	1	

Source: SDC





AIFE Shareholders According to Investor Type



Source: SDC Source: SDC

Major Shareholders Who Own More Than 1% (As of November 12th 2018)			
	Name	Nationality	Ownership %
1	Raed Dawoud	Jordanian	16.285
2	Abdel Halim Suliman	Jordanian	15.623
3	Maher AlGhalayeni	Jordanian	10.681
4	Nawal Al Khateeb	Jordanian	6.297
5	Rajaa AlGhalayeni	Jordanian	3.127
6	Rania Dawoud	Jordanian	3.055
7	Jordan Kuwait Bank	Jordanian	2.833
8	Abdel Majeed Ali	Jordanian	2.667
9	Said Al Turk	Jordanian	2.521
10	Husaam Al Rassam	Iraqi	2.521
11	Others who own more than 1%		21.369
Total			86.979

Source: SDC



Research Contacts:

Loay AbuBaker

Head of Research Tel +962 6 563 0501 ext. 1017 Loay.AbuBaker@investbank.jo

Talal Alnabulsi

Analyst
Tel +962 6 563 0501 ext. 1024
Talal.Alnabulsi@investbank.jo

Corporate Finance:

Christeen Haddadin

Deputy CEO

Tel: +962 6 563 0501 ext. 1039 Christeen.Haddadin@investbank.jo

Farah Hijjawi

Corporate Finance Officer Tel +962 6 563 0501 ext. 1018 Farah.hijjawi@investbank.jo

Trading Contacts:

Mohammad Tommalieh

Head of Brokerage
Tel +962 6 563 0501 ext. 1010
Mohammad.Tommalieh@investbank.jo

Khaldun Alzoubi

Senior Broker Tel +962 6 563 0501 ext. 1011 Khaldun.Alzoubi@investbank.jo

Dana Abu Gharbieh

Broker

Tel +962 6 563 0501 ext. 1012 Dana.AbuGharbieh@investbank.jo

Disclaimer

The information provided herein was prepared solely for information and news update purposes. It is not research material nor a recommendation to buy or sell securities. Al Mawared obtains information from sources believed to be reliable and therefore Al Mawared does not warrant the accuracy or fitness of the information to any particular purpose. The analysis and calculations based on the existing data are provided in good faith for information purposes only and not for the purposes of investment feasibility or advice, or tax advice, or as an offer to buy or sell securities.

Al Mawared is therefore not liable for any losses resulting from any actions taken based on this material. Securities investing are a risky act where capital can be lost and investors should rely on the information herein at their own risk and based on their own assessment or by seeking professional investment advice.

Al Mawared, and its parent company INVESTBANK and any connected parties to them may act or trade in transactions that maybe inconsistent with the information herein. The interest of Al Mawared may conflict with the interests of investors. Al Mawared does not accept, nor do any of its related parties accept, any liability whatsoever for any direct and/or indirect losses arising from any use of this material.

The material herein is shared for non-commercial use and any distribution, reproduction, re-transmission, selling, online publishing, broadcasting, or media circulation is prohibited without the written consent from Al Mawared.

Al Mawared Brokerage www.almawaredbrokerage.com